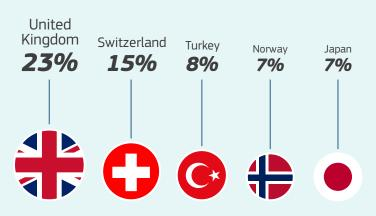


EU's largest preferential partners (2021)



EU trade with preferential partners





Expering from the CE incompany to the EU

- or part of the CE

- or part

Access2Markets saw **3.4 million** 

unique visitors since launch

Total EU trade (2021)

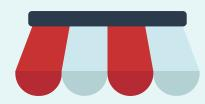
Trade agreements in place – Preferential

Trade agreements under adoption or ratification

Other partners

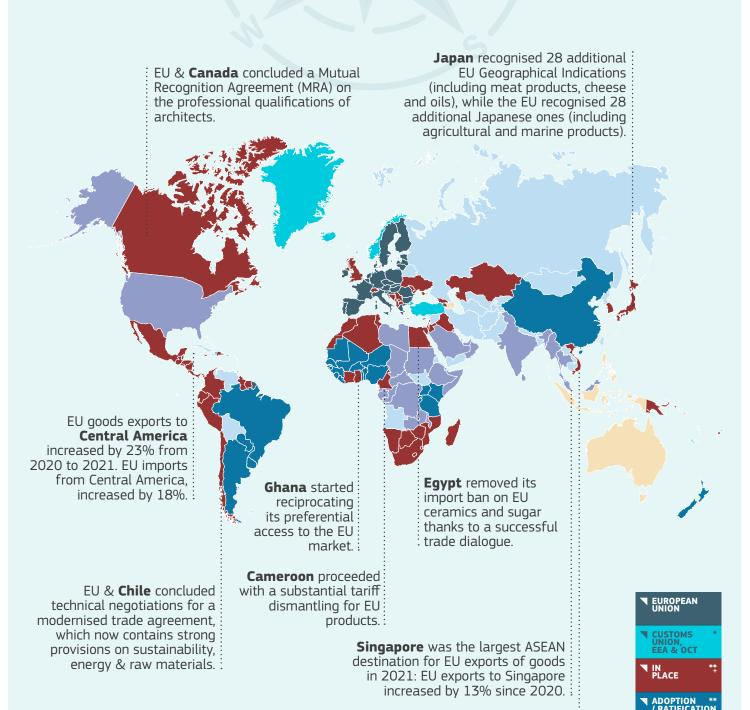
The removal of barriers between 2015 and 2020 facilitated

**€7.2 billion in EU exports** in 2021



In 2020, **94%** of all **EU exporters – 631,000 companies –** were **small and medium sized enterprises** (SMEs).

## DEVELOPMENTS in some EU trade agreements in 2021



a does not

12% since 2020. :

**Vietnam** was the EU's largest partner for goods imports from ASEAN in 2021: EU imports from Vietnam increased by

NO AGREEMENT

ON HOLD

<sup>\*</sup> European Economic Area (EEA) / Overseas Countries and Territories (OCT).

\*\* Free Trade Agreement (FTA), Deep and Comprehensive Free Trade Agreement (DCFTA), Investment Agreement, Enhanced Partnership and Cooperation Agreement (EPCA), Partnership and Co-operation Agreement with preferential element (PCA).

\*\* The agreement with preferential element (PCA).

\*\* The agreement with Mexico is under ratification. The DCFTA with Georgia does not apply in South Ossetia and Abkhazia. The agreement between the EU and the United Kingdom is applied provisionally, pending ratification by the EU.